





Network / Technologies **Development Tools** Motion-iX Advanced Motion Core **Project** Motion-iX 64bit Up to 128 axis **EtherCAT** RTEX 3D Management Visualisation **Programming** Precision coordination control Language **SECURITY 6D Motion** IEC61131 + Scalable Complex ETHERNET/IP **PROFINET** Project Scope **PLCopen** Motion Motion Encryption **Technologies** Machine Automation **SIMULATION** CAMGen G-Code and Path Planning Kinematic MODBUS TCP DEVICENET **Technology** HPGL SCARA Delta Look Ahead Cartesian CAD2Motion Drive API - PC App API resources Advanced CANOPEN **FUNCTIONAL** Development Windows DLL Interpolation configuration SAFETY C#/Delphi etc Linux Libs **HMI** ROBOTICS GEARING/CAM Registration OPC UA Program Design Control Libraries **Programming** MOVELINK

Combining an advanced motion core with Trio's ease-of-use, Motion-iX offers performance and dependability of packaged solutions, from "The Motion Specialist", where motion is the core and not just a bolt-on capability.

Motion-iX – a unified software engineering framework for machine development, that places the focus on optimising motion and complex kinematics, including robotics such as SCARA, to deliver truly optimal machine control performance.

Motion-iX includes development in IEC61131 and PLCopen, and boasts inverse kinematics

**FLEXLINK** 

capabilities to truly coordinate all machine axes as one, including robots to maintain tight synchronisation or robots and machine as one. Virtualization allows simulation of the mechanics and motion to significantly reduce development and testing, delivering optimal control every time, by minimising machine cycle times.

### **Motion** Perfect

### Design, Develop, Test, Deploy and Secure



Built on Trio's **Motion-iX**core technology, *Motion*Perfect provides the user
with a re-designed easy
to understand interface
for rapid application
development, controller
and drive configuration and
monitoring of functions.

The commissioning of DX Servo Drives is made simple with a series of Device Configuration Screens allowing access to status information and diagnostics at a glance. All motor axes can be detected, setup, monitored and controlled in real-time from the easy to use dialogue windows.

Motion Perfect includes access to IEC 61131 and PLCopen and the robotics solution; TrioRPS. Advanced visualisation including a 3D oscilloscope and IP protection of your projects are also included within Motion Prefect.



# **DX5**Multi-Axis Servo Drives



— THE MOTION SPECIALIST —



A MEMBER OF THE ESTUR GROUP

#### AT A GLANCE

- ★ DX5 drives and Trio's motion cont roller fully integrated into Motion Perfect
- ★ EtherCAT network for motion control
- **★** Zero stacking gap installation
- **★** Optimized for multi-axis machines
- **★** 200V ac supply module
- ★ Dual 750W axis module, supporting 750W and 400W motors
- **★** Dual 400W axis module, supporting 400W, 200W and 100W motors
- ★ 23-bit multi-turn absolute encoder
- **★** 350% overload
- **★** Internal drive protection functions
- Comprehensive tuning technology
- ★ Field upgradable firmware
- **★** Matched with MXL motors
- I-O functions handled by motion controller as part of the DX series 'Everything you need nothing more' concept



Building on the Trio DX series concept of 'everything you need, nothing more', DX5 is highly optimised for high axis counts and designed to maximise efficiency in all stages of design, installation and operation. It's optimized hardware is designed to minimize cost in mult-axis motion systems by expanding at the controller and system I-O level.

Cabinet space is minimised by combining dual-axis drives units and DC power supply and reduced cabling and AC power side components.

This result can be
a 8-axis system
that uses 50% of
a cabinet space of
a typical AC servo
system of similar power.

# **DX5**Multi-Axis Servo Drives

**Efficiency-Benefits** 

DX5

**DX5-06KA** 

200V ac (3-phase) Power Supply Module DX5

DX5-20404AEA

Dual 400W axis module, supporting **400W**, **200W** and **100W** motors DX5

DX5-20808AEA

Dual 750W axis module, supporting **750W** and **400W** motors





#### **Integration Efficiency**

Rapid application development of controller and drive configuration within *Motion* Perfect.



#### **Space Efficient**

Highly compact compared to standalone AC powered servo drives solution. AC power cabling and system wiring reduced by up to 80%.




#### **Design Efficient**

One system to program, simplifying development and any future production changes when required.



#### **Energy Efficient**

DC Bus regenerative energy is reused by the system. Energy savings for the life of the system, motor braking is absorbed and reused by all axes.



# **APPLICATION SOLUTIONS**Multi-Axis Servo Solutions



Scalable System Solutions for Machinery OEMs

### **Factory Automation**

Communicate on all major Ethernet Technologies and Fieldbus level networks.

### Automation Packages for Machine Control

Scalable Control Architectures.

Open Communications and Tools.

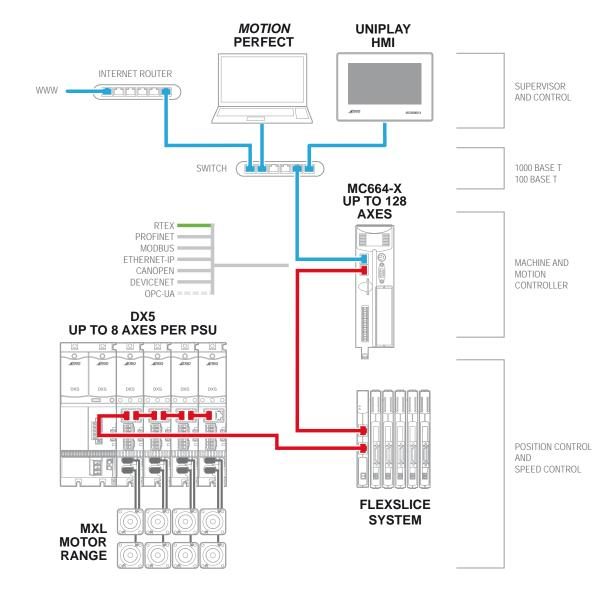
#### **Motion Control Range**

*Motion Coordinator* with scalable CPU performance.

Packaged Servo Offering.

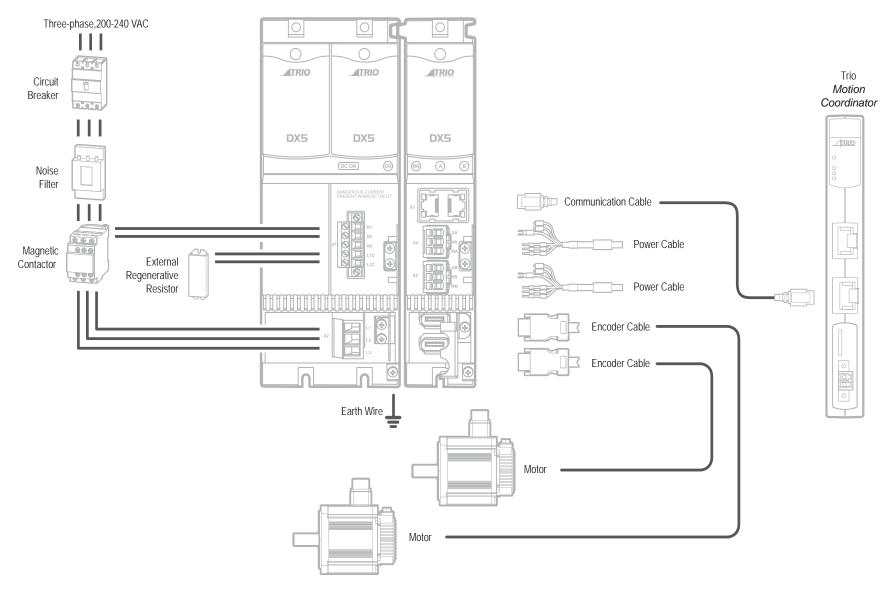
Modular Decentralised IO Systems:

Digital / Analogue I-O, Stepper & Servo axes, Temperature Control and more.



# **DX5**Wiring Solution Example



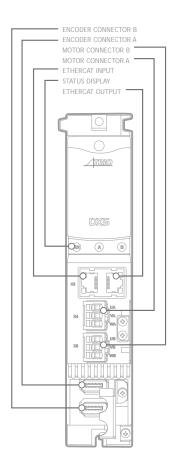


# **DX5**Multi-Axis Servo Solutions

## TRIO MOTION TECHNOLOGY

A MEMBER OF THE **ESTUN** GROUP

### Specification - DX5-20404AEA | DX5-20808AEA - Axis Modules



Drive Model: DX5		204040AEA	20808AEA				
Continuous Output Power [W]		400	750				
Continuous Output Current [Arn	ns]	2.9	5.1				
Instantaneous Maximum Output	Current [Arms]	11.5	19.5				
Power Supply	Main Circuit	270 V dc to 32	24 V dc, -15% to +10%				
Fower Supply	Control Circuit	24 V	/ dc +/- 10%				
Control Method		:	SVPWM				
Feedback		Serial encoder: 20-bits single-turn incremental encoder 23-bits single-turn, 16-bits multi-turn absolute encoder					
	Temperature		perature: -5°C to 45°C erature: -20°C to +85°C				
	Humidity		storage: 5% to 95% (with no ndensation)				
Environmental Conditions	Protection Class	IP20					
	Altitude	1,000 m or less					
	Vibration Resistance	4.9 m/s2					
	Shock Resistance	19.6 m/s2					
	Power System	TN System *3					
Mounting		Bas	se-mounted				
	Speed Control Range		1:5000				
Performance	Coefficient of Speed Fluctuation	$\pm 0.01\%$ of rated speed max. (For a load fluctuation of 0% to 100%)  0% of rated speed max. (For a rated voltage fluctuation $\pm 10\%$ ) $\pm 0.1\%$ of rated speed max. (For a temperature fluctuation $25^{\circ}\text{C} \pm 25^{\circ}\text{C}$ )					

Drive Model: DX5		204040AEA	20808AEA					
	Applicable Communications Standards	IEC 61158 Type12, IEC 61800-7 CiA402 Drive Profile						
	Physical Layer	100BASE	E-TX (IEEE802.3)					
	Communications Connectors	X3 (RJ45 pair): EtherCA	AT signal input/output connector					
	Cable	Category 5, Shielded/Foil	ed Twisted Pairs (CAT5e SF/UTP)					
	Sync Manager		M1: Mailbox input, SM2: Process SM3: Process data input					
		FMMU 0: Mapped in pro	cess data output (RxPDO) area.					
	FMMU	FMMU 1: Mapped in process data input (TxPDO) area.						
FtherCAT Communications		FMMU 2: Mapped to mailbox status.						
EtherCat Communications	EtherCAT Commands (Data Link Layer)	ARMW, FRMW (APRW, F	PD, APWR, FPWR, BWR, LWR, PRW, BRW, and LRW commands of supported).					
	Process Data	Assignments can be	changed with PDO mapping.					
	MailBox (CoE)	Emergency, SDO reque	est, response, SDO information					
		File transfer for:						
	FoF	Firmware update						
	TUL	Parameter values upload/download						
		Scope data upload						
	Distributed Clocks	DC Mode, SM2 (SM2 event synchronisation) Applicable DC cycles: 250 µs to 2 ms						
	Slave Information Interface	2k bytes EEPROM						
CiA402 Drive Profile		Cyclic Synchi	ronous Position Mode ronous Velocity Mode ronous Torque Mode					
Indicator Lamps		RN, A	, B, LA1, LA2					
Protective Functions		Overload, Over-temperatu	Over-voltage, Under-voltage, re, PSU Failure, EtherCAT oder Feedback Error, IPM failure					
Utility Functions		Alarm history, Jogging, Lo. Tuning, etc.	ad inertia identification, Auto-					

# **DX5**Multi-Axis Servo Solutions

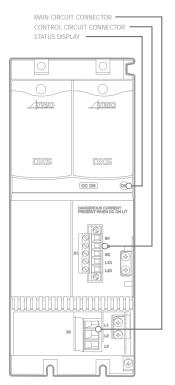
## TRIO MOTION TECHNOLOGY

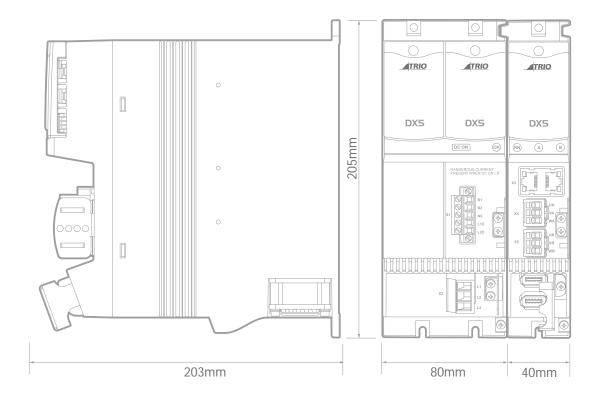
A MEMBER OF THE **ESTUN** GROUP

#### Dimensions - All Models

### Specification - DX5-06KANA - PSU

PSU Model:	DX5	06KANA					
Power Supply	Main Circuit	Three-phase 200 V ac to 240 V ac -15% to +10%, 50 Hz or 60 Hz					
Input	Control Circuit	Single-phase 200 V ac to 240 V ac -15% to +10%, 50 Hz or 60 Hz					
	DC Bus Power	4200 W					
Power Supply Output	DC Bus Voltage	270 V dc to 324 V dc, -15% to +10%					
Output	Control Bus Voltage	24 V dc +/- 10%					
	Temperature	Operating temperature: -5°C to 45°C Storage temperature: -20°C to +85°C					
	Humidity	Both operating and storage: 5% to 95% (with no condensation)					
Environmental	Protection Class	IP20					
Conditions	Altitude	1,000 m or less					
	Vibration Resistance	4.9 m/s2					
	Shock Resistance	19.6 m/s2					
	Power System	TN System *3					
Regenerative Processing		An external resistor can be connected if the application requires it					
Indicator Lamps		DC_IN, OK					





Model No.	Part No	Output Power	Height (mm)	Width (mm)	Depth (mm)
DX5-06KA NA	D0500	PSU	205	80	203
DX5-20404AEA	D0504	400W	205	40	203
DX5-20808AEA	D0508	750W	205	40	203
All Models : Voltage = 200V	ac				

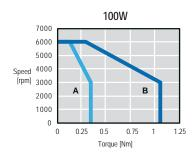
### **MXL** Motors

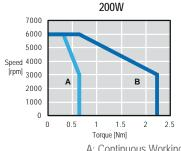


#### Low Inertia High Speed (MXL) Servo Motors

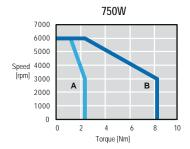
#### AT A GLANCE

- Choose motor to match the load and dynamics, inertia, brake / no brake
- 23-bit Absolute high performance encoders
- IP65 rated
- Oil seal as standard
- 200V ac supply Voltage









	/	Δ:	Continuous	Working	Area
--	---	----	------------	---------	------

B: Repeatedly Working Area

Servo Mot	or Detail	100W	200W	400W	750W				
Rated Output	kW	0.1	0.2	0.4	0.75				
Rated Torque	N⋅m	0.318	0.63	0.63 1.27					
Instantaneous Peak Torque	N⋅m	1.11	2.21	8.37					
Rated Current	Arms	1.1	1.5	2.9	5.1				
Instantaneous Max current	Arms	4.0	5.8	11.5	19.5				
Rated Speed	r/min		30	00					
Max. Speed	r/min		60	000					
Rotor Moment of Interia	×10 ⁴kg·m²	0.0428 (0.0465)							
Weight	kg	0.491 (0.696)	0.9 (1.3)	1.3 (1.7)	2.6 (3.2)				
Brake Rated V	/oltage	DC24V±10%							
Brake Rated Power	W	4.0	7	.4	9.6				
Brake Rated Torque	Nm	0.32	1	.5	3.2				
Encode	er	23-bit Absolute Encoder 8388608P/R							
Insulation (	Class	F							
Ambient Temp	perature		0 ~ +40°C (	(No freezing)					
Ambient Hu	midity		20%~80% RH (No condensing)						
Vibratio	n	Vibration: [	Vibration: Dynamic ≤49m/s² 5G; Static ≤24.5m/s²; Shock:≤98m/s²(10G)						
Enclosu	re		•	Self-cooled, IP65	, ,				

Note: The data inside parenthesis represents the values with brake.

### **MXL** Motors

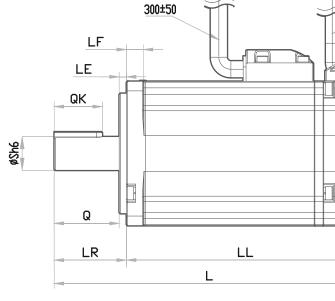


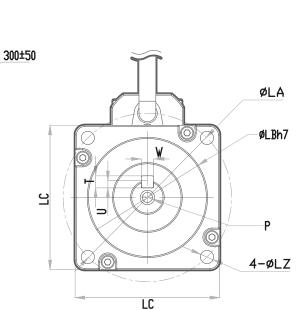
#### Low Inertia High Speed (MXL) Servo Motors

The MXL family of servo motors include solutions with absolute or incremental encoders, are suitable for application speeds up to 6000 rpm, include variants with an integrated brake.

Low inertia allows very fast response times and these motors develop a very high torque despite their small size. In combination with our servo drives, they are ideal for applications with high dynamic responses and fast and precise positioning.









08

750W

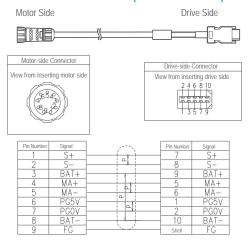
POWER	OWER MXL- L		.,			F	lange	Side			<u> </u>	Threaded	Key					
POWER	IVIAL-	L	LL	LR	LE	LF	LC	LA	LB	LZ	3	hole x Depth	QK	W	Т	U	Q	
100W	01A0430L	103.5 (137)	78.5 (112)	25	2.5	5	40	46	30	4.3	8	M3X6	14	3	3	1.8	22.5	
200W	02A0630L	108 (137)	78 (107)	30	3	7	60	70	50	5.5	14	M5X12	20	5	5	3	27	
400W	04A0630L	129 (158)	99 (128)	30	3	7	60	70	50	5.5	14	M5X12	20	5	5	3	27	
750W	08A0830L	141 (184)	111 (144)	40	3	8	80	90	70	6.6	19	M6X12	25	6	6	3.5	37	

Note: Numbers inside parentheses represents the values with brake.

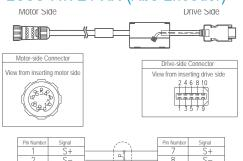
MXL	Rate	ed Power	Sup	py Voltage		Flange	Ra	ted Speed		Encoder		Revision		Shaft End	Op	otion Parts	Cor	nnector Type
	01	100W	Α	200VAC	04	40mm	30	3000 RPM	L	23-bit abs	Α	-	2	With key	2	With oil seal	2	Water proof
	02	200W			06	60mm									4	With oil seal		
	04	400W			08	80mm									7	With brake		

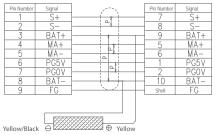
# **CABLES**Encoder Cables

#### MXL Motors (50W - 1kW) EC3S-I1724-XX (Inc Encoder)



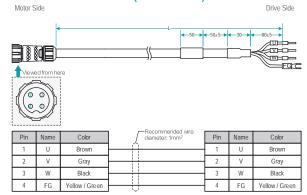
#### EC3S-A1724-XX (Abs Encoder)



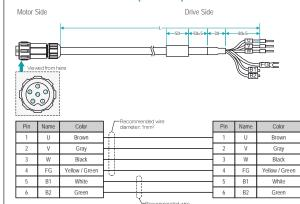


### **Power Cables**

MXL Motors (50W - 1kW) EC3P-N8718-XX (No Brake)



#### EC3P-B8718-XX (Brake)





Part No.	Model	Description
X0401	EC3S-I1724-RX-05	5m Incremental Encoder Cable, Flexible, Shielded
X0402	EC3S-I1724-RX-10	10m Incremental Encoder Cable, Flexible, Shielded
X0403	EC3S-I1724-RX-15	15m Incremental Encoder Cable, Flexible, Shielded
X0404	EC3S-I1724-RX-20	20m Incremental Encoder Cable, Flexible, Shielded
X0406	EC3S-A1724-RX-05	5m Absolute Encoder Cable with battery box, Flexible, Shielded
X0407	EC3S-A1724-RX-10	10m Absolute Encoder Cable with battery box, Flexible, Shielded
X0408	EC3S-A1724-RX-15	15m Absolute Encoder Cable with battery box, Flexible, Shielded
X0409	EC3S-A1724-RX-20	20m Absolute Encoder Cable with battery box, Flexible, Shielded
X0501	EC3P-N8718-RX-05	5m Motor Power Cable, Flexible, Unshielded, No brake
X0502	EC3P-N8718-RX-10	10m Motor Power Cable, Flexible, Unshielded, No brake
X0503	EC3P-N8718-RX-15	15m Motor Power Cable, Flexible, Unshielded, No brake
X0504	EC3P-N8718-RX-20	20m Motor Power Cable, Flexible, Unshielded, No brake
X0506	EC3P-B8718-RX-05	5m Motor Power Cable, Flexible, Unshielded, With brake
X0507	EC3P-B8718-RX-10	10m Motor Power Cable, Flexible, Unshielded, With brake
X0508	EC3P-B8718-RX-15	15m Motor Power Cable, Flexible, Unshielded, With brake
X0509	EC3P-B8718-RX-20	20m Motor Power Cable, Flexible, Unshielded, With brake
X0600	EC3S-I1724-XX	Connector pack for Incremental Encoder cable, drive side and motor side connectors
X0601	EC3S-A1724-XX	Connector pack for Absolute Encoder cable, battery box, drive side and motor side connectors
X0700	EC3P-N8718-XX	Connector pack for Motor power cable, No brake
X0701	EC3P-B8718-XX	Connector pack for Motor power cable, With brake

# **Selection Table**Part Numbers



	PSU		Drive		Motor		Encoder Cable		Power cable	
Description	Part No.	Model	Part No.	Model	Part No.	Model	Part No.	Model	Part No.	Model
100W, Low inertia, 23-bit Encoder, No brake		DX5-06KANA (one PSU supports 4 axis modules)	D0504		M0756	MXL-01A0430LA222			X0500-X0504	
200W, Low inertia, 23-bit Encoder, No brake				DX5-20404AEA	M0654	MXL-02A0630LA222				EC3P-N8718-RX-xx
400W, Low inertia, 23-bit Encoder, No brake					M0646	MXL-04A0630LA222				
100W, Low inertia, 23-bit Encoder, With brake					M0757	MXL-01A0430LA242			X0505-X0509	
200W, Low inertia, 23-bit Encoder, With brake	Dana				M0655	MXL-02A0630LA242				EC3P-B8718-RX-xx
400W, Low inertia, 23-bit Encoder, With brake	D0500				M0647	MXL-04A0630LA242				
400W, Low inertia, 23-bit Encoder, No brake					M0646	MXL-04A0630LA222			V0500 V0504	EC3D N0710 DV
750W, Low inertia, 23-bit Encoder, No brake			DOEGO		M0638	MXL-08A0830LA222			X0500-X0504	EC3P-N8718-RX-xx
400W, Low inertia, 23-bit Encoder, With brake			D0508	DX5-20808AEA	M0647	MXL-04A0630LA242			VOLOE VOLOO	FC2D D0710 DV
750W, Low inertia, 23-bit Encoder, With brake					M0639	MXL-08A0830LA242			X0505-X0509	EC3P-B8718-RX-xx
								RX:shielded, flexible		RX:unshielded, flexible

Cable lenghts available: 5, 10, 15, 20m

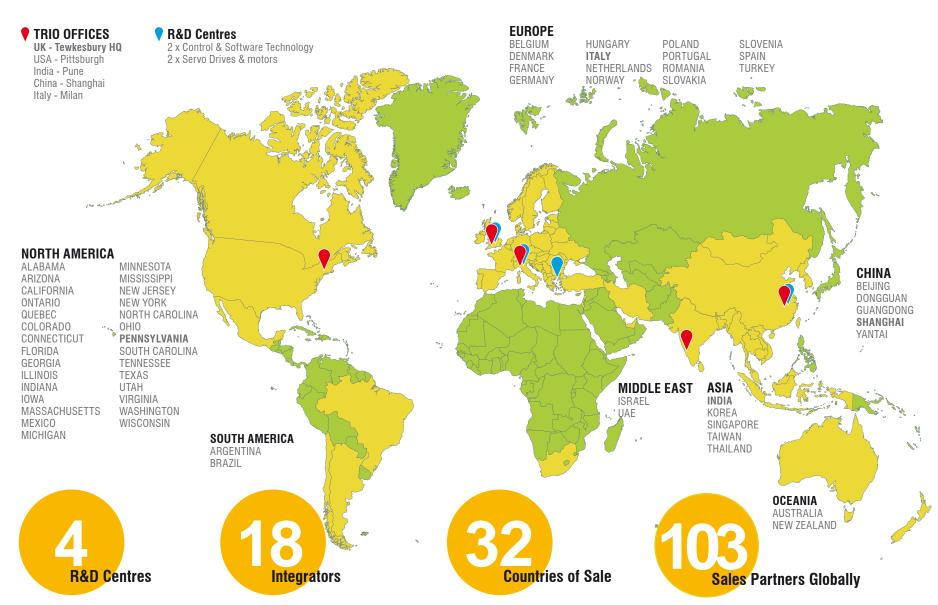


### Everything you need... Nothing more



# **TRIO**Worldwide Network







A MEMBER OF THE **ESTUN** GROUP

## TRIO MOTION TECHNOLOGY DX5 SERVO PACKAGES



TRIO MOTION TECHNOLOGY UK | USA | CHINA | INDIA WWW.TRIOMOTION.COM

Trio Motion Technology specialises in advanced motion control as a core, providing a range of *Motion Coordinators*, drives and motors, expansion interfaces, I-O modules and HMI's built on *Motion*-iX technologies and designed to enable the control of industrial machines with the minimum of external components.

In support of the Trio concept, we aim to offer the best technical support by telephone, email, our comprehensive website and training courses held throughout the year. Please look at our web site for details.

www.triomotion.com